

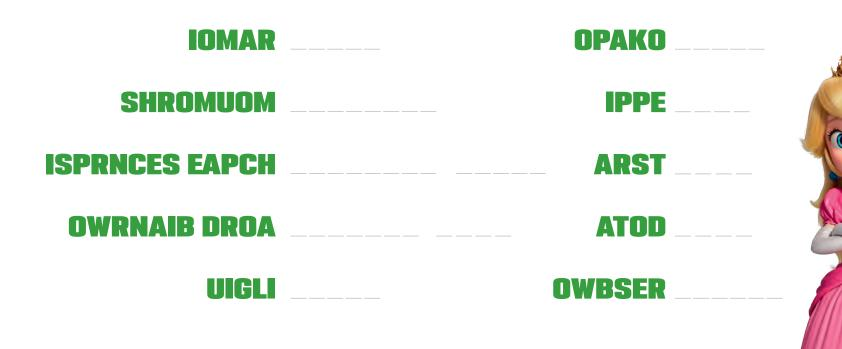
ACTIVITY KIT





RE-ARRANGE THE LETTERS

Can you rearrange the letters below to spell out words?



ANSWER

70

(Nintendo

MARIO KOOPA Mushroom Pipe Mushroom Pipe Mushroom Pope Mushroom Pope Mushroom Bowser Luigi Bowser



11

CREATE YOUR OWN SCENE

Create your own scene by using the background, characters, and accessories provided. Print the next page and the following page and glue them to cardboard. With the help of a parent or guardian, carefully cut around the dotted lines. Once everything is cut out, have fun placing the characters on the background to create your own scene. When you are happy with your scene, you can glue them to the background! Check out the example below!



(Nintendo



CREATE YOUR OWN SCENE

With the help of a parent or guardian, carefully cut around the dotted lines of the characters and accessories below.







MATCHING PAIRS

With the help of a parent or guardian, cut out all 10 cards below. Place the cards face down on a flat surface and spread them out so they are not on top of each other. The first player flips two cards to try to find a matching pair. If the cards match, that player keeps the cards and goes again. If they do not match, the cards are flipped back over and it's the next Player's turn. Continue until all the pairs are discovered. Whoever has the most pairs at the end wins!



× 🔘

(Nintendo



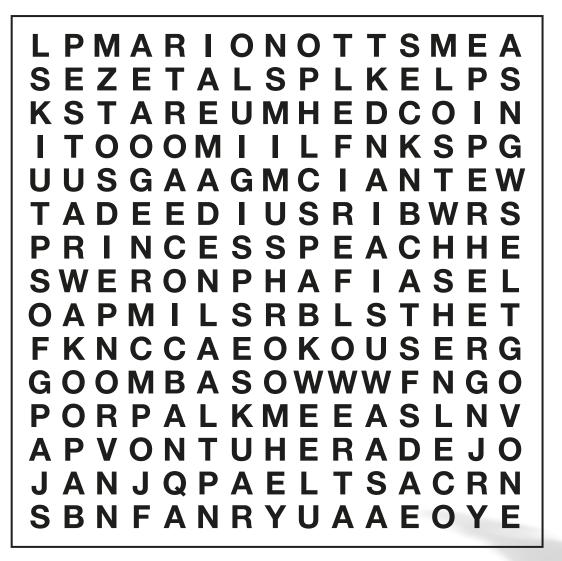
WORD SEARCH

Help Princess Peach find all 13 hidden words or phrases below by searching forward, backward, up, down, and diagonally!

WORDS TO FIND MARIO LUIGI TOAD BOWSER MUSHROOM PRINCESS PEACH FIRE FLOWER COIN GOOMBA KOOPA PIPE STAR CASTLE

ANSWER

LPMARIONOTTSMER SEZETALSPLKELPS KSTARDSPLKELPS KSTARDON ITOOOMIILLENKSPG UUSGAAGMCIANTEW TRDEEDIUSRIBWRS OAPMILLENKSPG SOPERCHHE SWERONPHARIASCHHE SWERONPHARIASCH SENEROLON FRICESS STHET FKNCCCAEOKOUSERG GOOMBASOWWWFUG STHET FKNCCCAEOKOUSERG STHET STANDESS STAND STANDESS S



Nintendo

טי

LLUMINATION

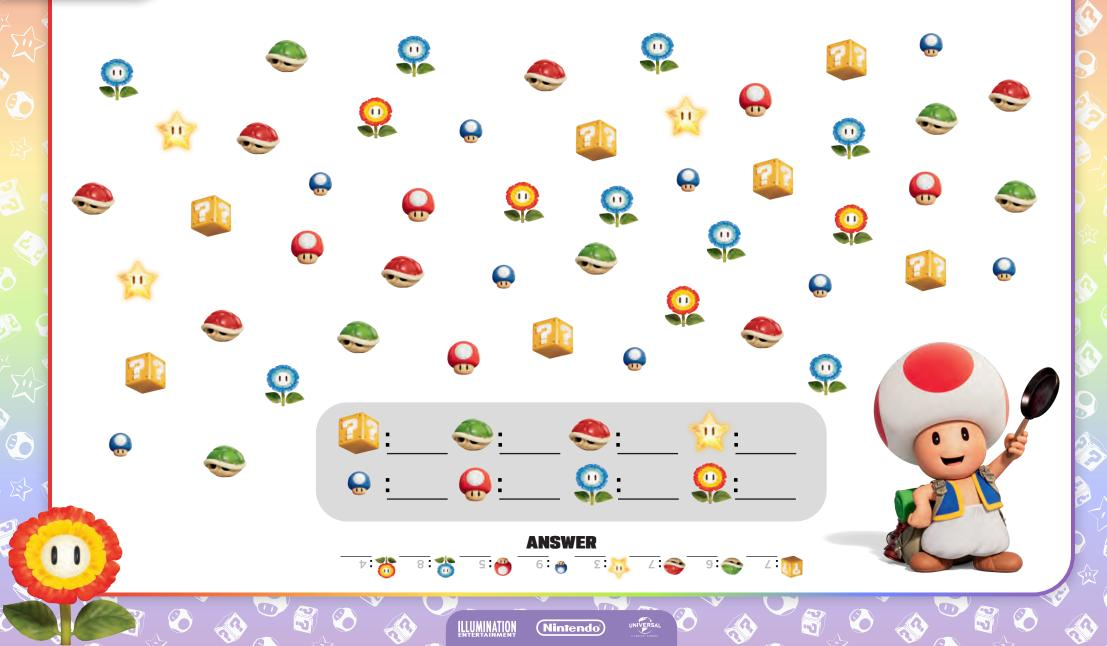


FIND AND COUNT

50

62

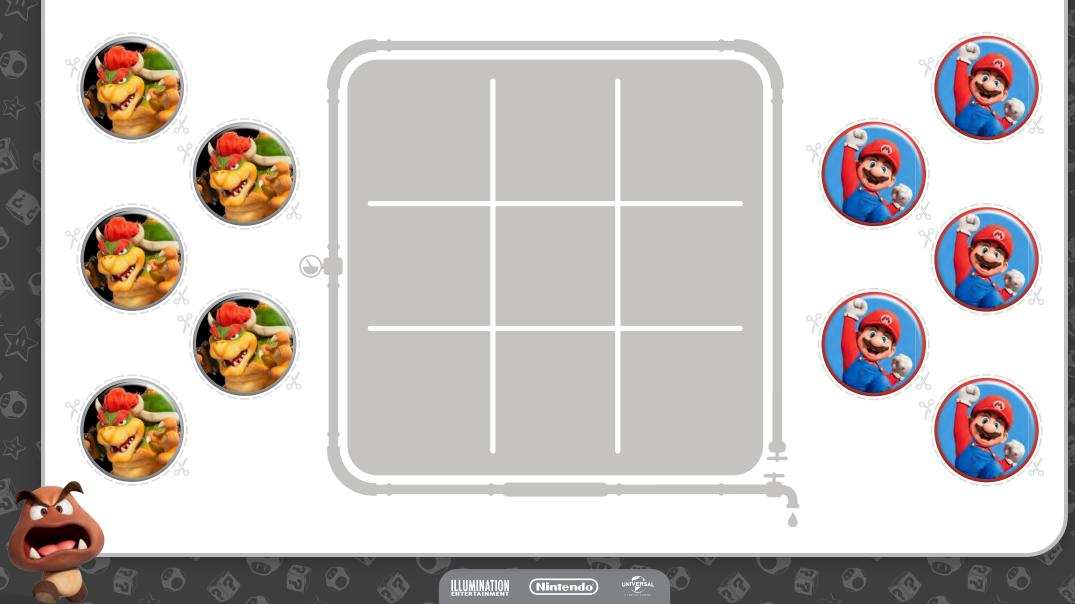
Can you find and count all of the power ups below. See how many you can find and write the number in the box below.






TIC-TAC-TOE

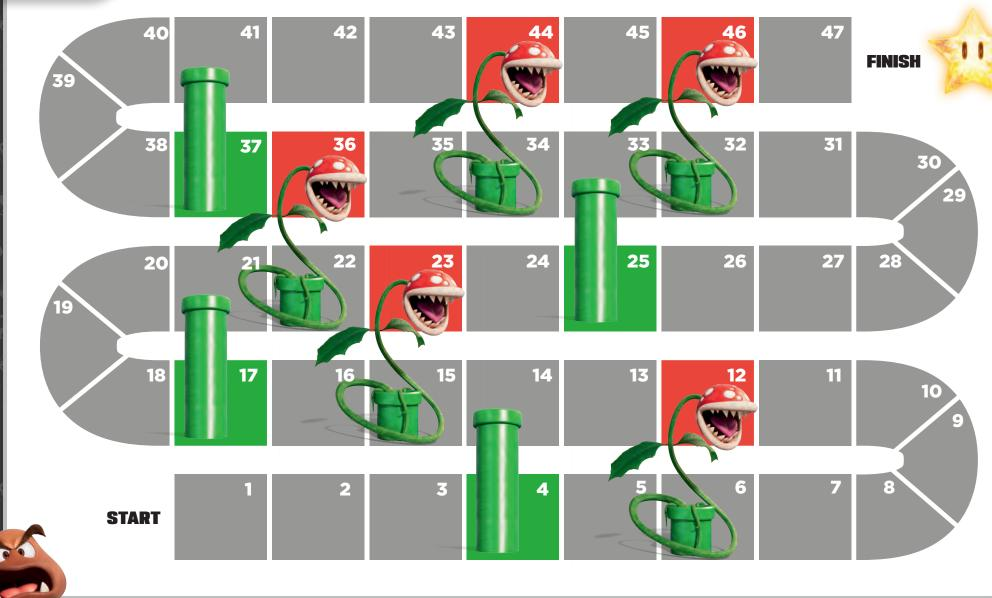
With the help of a parent or guardian, cut out the tokens below. Choose which character you're going to be, and your opponent will be the other character.
Taking turns, place one of your characters on the board at a time. The first player to place three of their characters in a row, whether it is horizontal, vertical, or diagonal, has won!
If neither player is able to get three in a row, the game ends in a tie!







PIRANHA PLANT AND PIPES GAME



ILLUMINATION

Nintendo



CREATE YOUR OWN SCENE

Create your own scene by using the background, characters, and accessories provided. Print the next page and the following page and glue them to cardboard. With the help of a parent or guardian, carefully cut around the dotted lines. Once everything is cut out, have fun placing the characters on the background to create your own scene. When you are happy with your scene, you can glue them to the background! Check out the example below!



ILLUMINATION

(Nintendo)



CREATE YOUR OWN SCENE

With the help of a parent or guardian, carefully cut around the dotted lines of the characters and accessories below.

